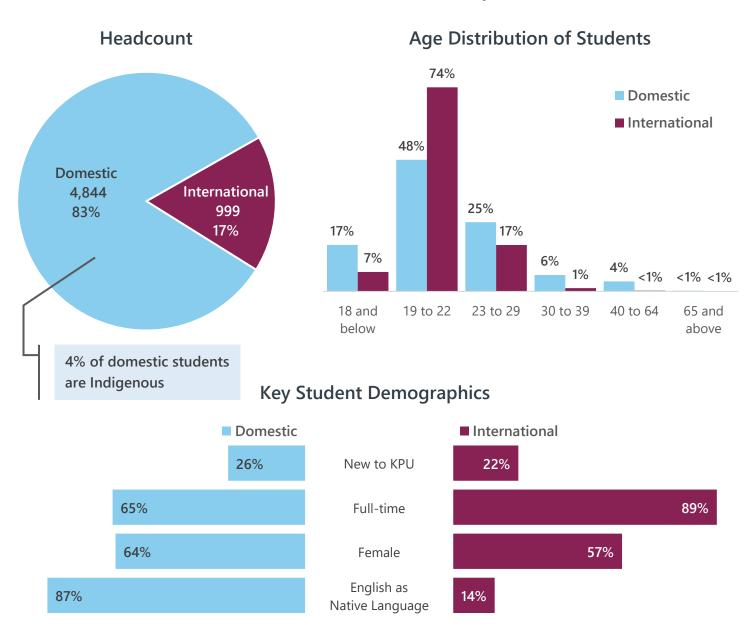


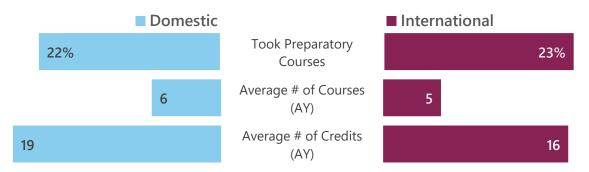
Student Profile: Arts

Students who Studied in the 2019/20 Academic Year

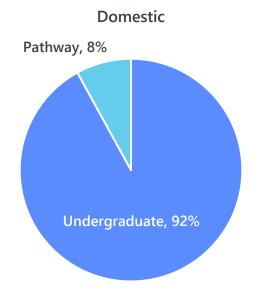
All students enrolled at KPU in the Faculty of Arts

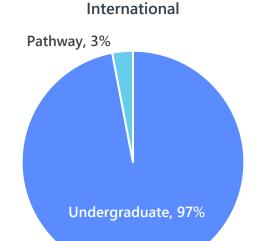


Student Enrolment Patterns

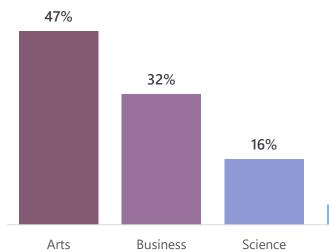


Student Level





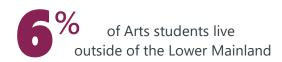
Arts Course Enrolment by Faculty



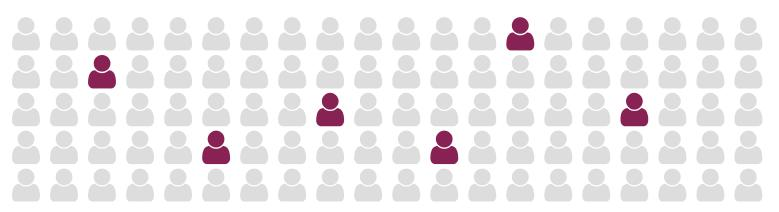
Many students take courses offered by the Faculty of Arts, even if they are not registered in an Arts program. This chart demonstrates the program faculties of students who took at least one Arts course during the 2019/20 academic year. For example, 16% of students who took an Arts course were taking programs in the Faculty of Science & Horticulture.



Student Location in Fall 2020



This includes students who live elsewhere in BC, elsewhere in Canada, or outside of Canada entirely.



What KPU Arts Students Tell Us

From the Fall 2020 Student Satisfaction Survey – Faculty of Arts Results Of the 4,234 eligible Arts students, 1,757 (41%) responded to the survey



Born in Canada

78% of domestic students



Multilingual

Domestic: 60%
International: 94%



Languages

Punjabi: 25% Hindi: 19%

French: 14%



First Generation Student

(Parents did not attend postsecondary education)

> Domestic: 33% International: 41%



Plan to Complete a Bachelors

Domestic: 85%

International: 69%



Religion

Non-religious: 38%

Christian: 23%

Sikh: 22%

Disability & Ongoing Medical Conditions





44% of domestic students
18% of international students
have a disability or ongoing condition that affects
their functioning which they consider a disadvantage
in their studies.



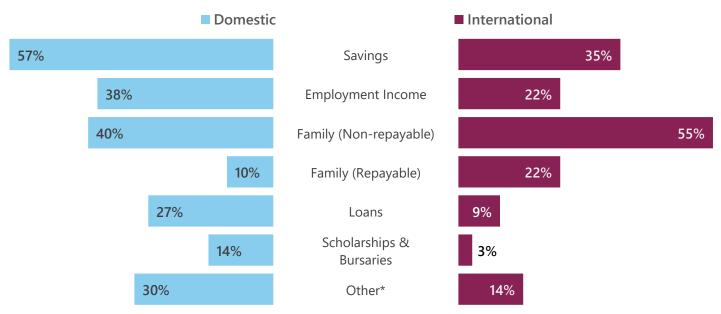
Mental health conditions are most common:
35% of domestic students
13% of international students
...have a mental health condition, such as
depression or anxiety.

Weekly Hours Worked in Paid Employment



^{*} In 2019, 18% of domestic students and 7% of international students were not working.

Funding Sources for Education & Living Expenses

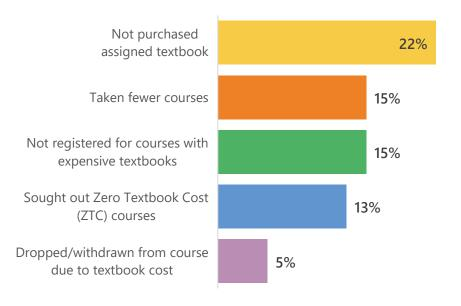


^{*} The 'Other' category was high in 2020 due to students receiving CERB, CESB, or other COVID-19 benefits.

How Students Deal with Textbook Costs

48% of students in the Faculty of Arts have tried to avoid textbook costs in some way, sometimes changing their educational plan to do so.

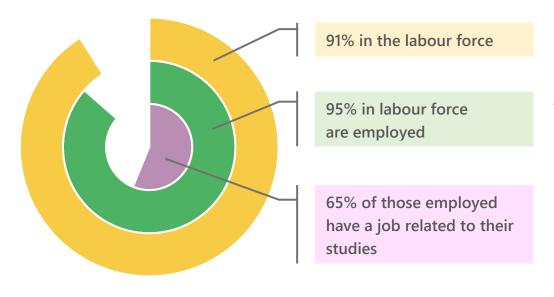
For example, 22% of Arts students report not purchasing an assigned textbook at some point in their studies.



How KPU Arts Graduates Do

From the 2017-2019 BC Student Outcomes Surveys (conducted within two years of graduation)

Labour Force Participation

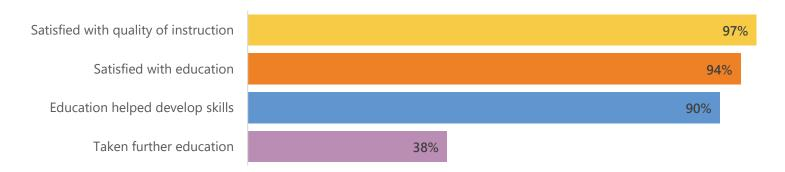


'Labour Force' includes everyone working or looking for work, but excludes full-time students.

'Employed' includes everyone in the labour force who is working or who has a job lined up.



KPU Arts Graduate Outcomes



KPU Arts Graduate Skill Development

Percent of KPU Arts Graduates who agreed their education helped them develop the following skills

