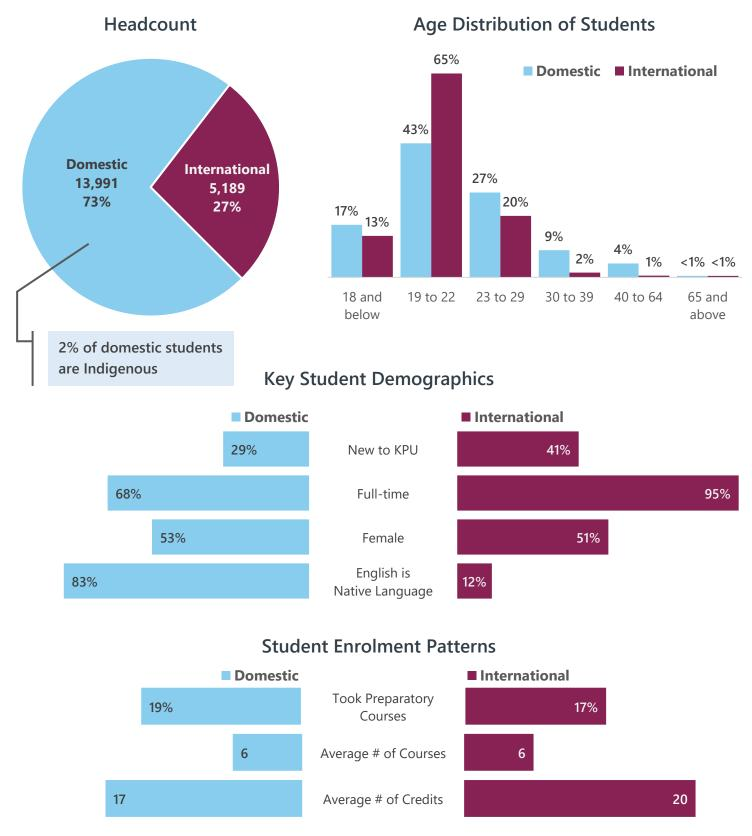
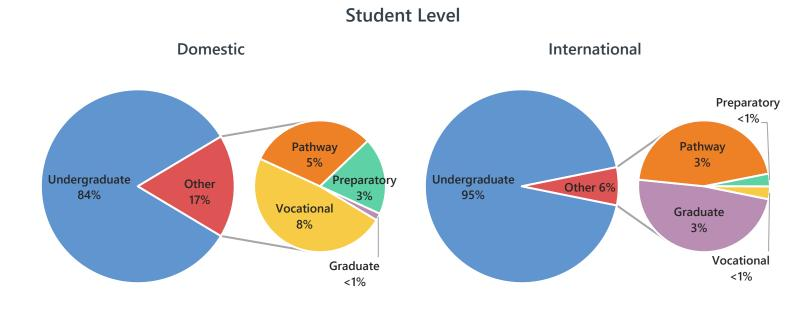


# Students who Studied in the 2019/20 Academic Year

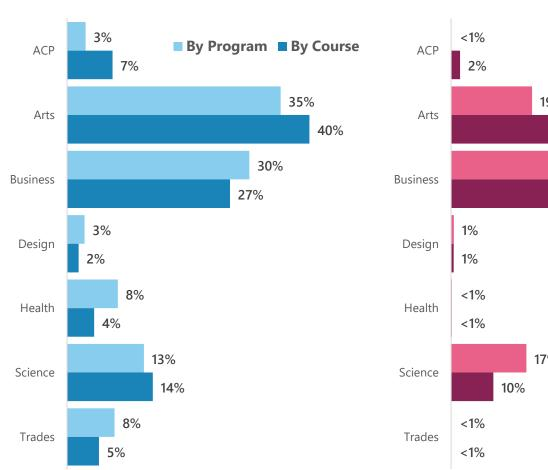
All students enrolled at KPU, excluding those in Continuing and Professional Studies (CPS) programs



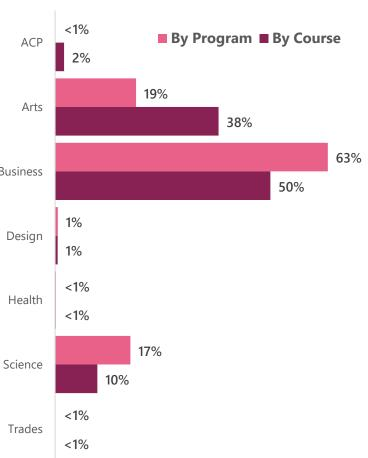


## Distribution of Students by Faculty

'By Program' means the faculty of the program a student is registered in. 'By Course' means the faculty of the course a student is taking.



Domestic



International

# What KPU Students Tell Us

From the Fall 2020 Student Satisfaction Survey



Born in Canada 71% of Domestic Students



Multilingual Domestic: 64% International: 96%



First Generation Student (Parents did not attend postsecondary education) Domestic: 32% International 48%



Plan to Complete a Bachelor's Domestic: 81% International: 63%



Languages Punjabi: 36% Hindi: 31% French: 10%



Religion Sikhism: 31% Non-religious: 30% Christianity: 20%

### **Disability & Ongoing Medical Conditions**

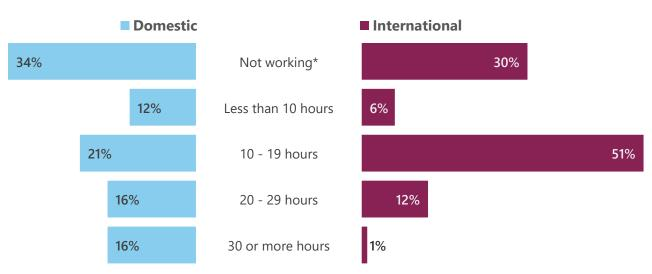


36% of Domestic students 10% of International students ...have a disability or ongoing condition that affects their functioning which they consider a disadvantage in their studies



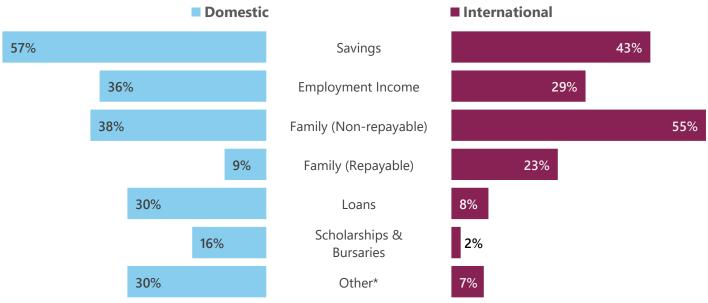
Mental health conditions are most common: 28% of Domestic students 7% of International students ...have a mental health condition, such as depression or anxiety

### Weekly Hours Worked in Paid Employment



\* In 2019, 22% of domestic students and 13% of international students were not working.

### Funding Sources for Education & Living Expenses

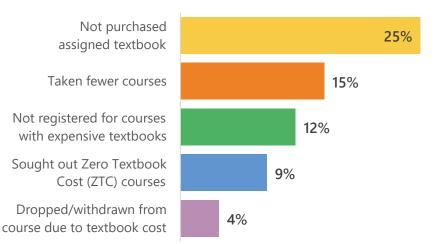


\* The 'Other' category was high in 2020 due to students receiving CERB, CESB, or other COVID-19 benefits.

How Students Deal with Textbook Costs

45% of Domestic students 51% of International students

...have done one or more of the following due to textbook costs:



# How KPU Graduates Do

From the 2017-2019 BC Student Outcomes Surveys (conducted within two years of graduation)

## Labour Force Participation



94% in the labour force

95% in labour force are employed

78% of those employed have a job related to their studies 'Labour Force' includes everyone working or looking for work, but excludes full-time students.

'Employed' includes everyone in the labour force who is working or who has a job lined up.



### **KPU Graduate Outcomes**

Satisfied with quality of instruction Satisfied with education Education helped develop skills Taken further education



### **KPU Graduate Skill Development**

Percent of KPU Graduates who agreed their education helped them develop the following skills

