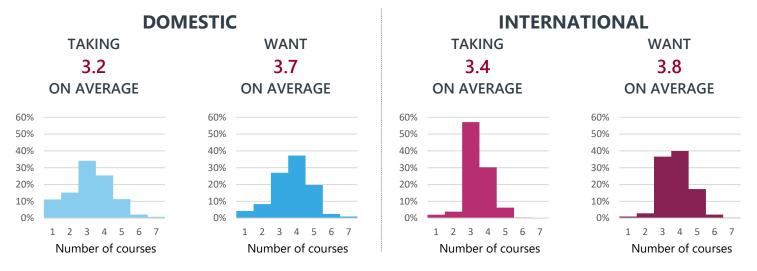


ACCESS TO COURSES

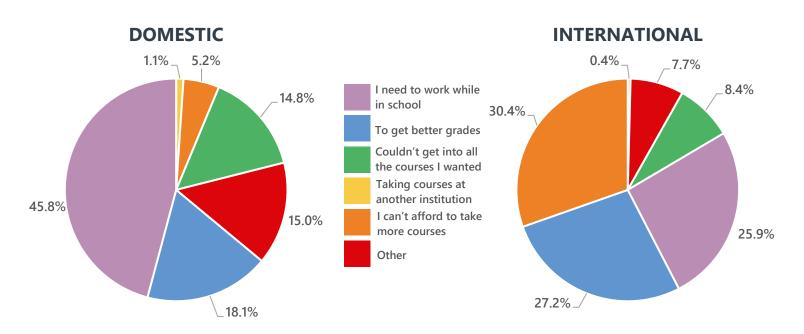
Based on the 2019 Student Satisfaction Survey (Fall 2019)

NUMBER OF COURSES TAKEN vs. NUMBER WANTED



What is the main reason you are taking fewer than 5 courses?

The majority of 'Other' responses are due to program requirements in Design, Health, and Trades faculties.



71%DOMESTIC
78% in 2017

Students who were very or somewhat satisfied with the course registration process – down from 2017

73%
INTERNATIONAL
85% in 2017

Students who did not get all the course(s) they wanted

32%
INTERNATIONAL
34% in 2017

WAITLISTS

Percent who signed up on a waitlist for a course they couldn't get into:

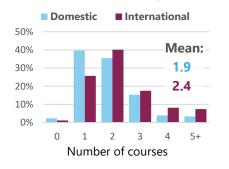
DOMESTIC

74%

INTERNATIONAL

80%

How many courses were you on a waitlist for but didn't get into?



Percent of waitlisted courses required for program

DOMESTIC

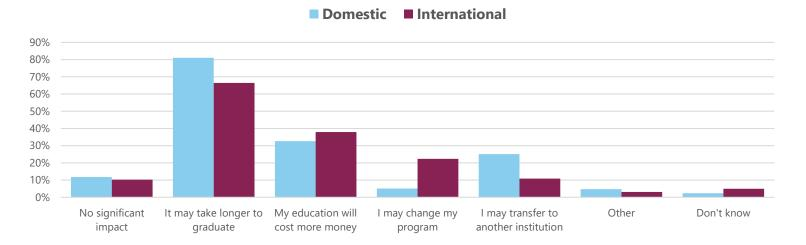
91%

INTERNATIONAL

88%

How does not getting into all the courses you wanted affect you?

Percent of students who selected each option



When you couldn't get into the courses you wanted, what did you do?

Percent of students who selected each option

